DOĞAN BURDA

INVESTOR PRESENTATION – SEPTEMBER 2020







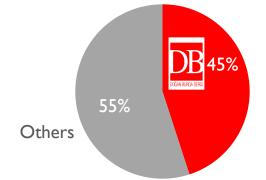
DB DOĞAN BURDA DERGI

DOĞAN BURDA: LEADING MAGAZINE GROUP IN TURKEY

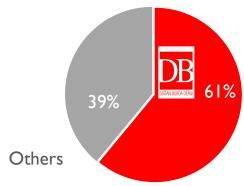
- JV of Doğan Holding & Burda GmbH,
- Diverse portfolio with well-known and leading brands with 50 publications (monthlies, weeklies and various other magazines).
- Focusing on digital activities for securing long-term audience: 31 brands, 4 e-sales web sites and 22 tablet and mobile application.
- DB maintains #1 position with a market share of 45% in magazine circulation & 61% in magazine ad market in 3Q20.
- Net cash position of TL26.0 mn as of 3Q20-end.

1 Magazine Company in Turkey

Turkish magazine circulation market



Turkish magazine ad market




^{*} Ad revenues = Reported ad revenues plus IAS adjustments & reclassifications.



WIDE SELECTION OF MAGAZINES FOR EVERY TASTE

Doğan Burda offers a broad portfolio of magazines to suit everyone













INTERNATIONALLY RECOGNIZED BRANDS & LICENSES

Magazina	Licenser
Magazine	Licensor
Auto Show	Axel Springer Auto-Verlag GmbH
Burda	Verlag Aenne Burda GmbH & Co.
Capital	Grüner + Jahr International Magazines GmbH
Elle & Elle Decoration	Hachette Filipacchi Presse S.A.
Maison Francaise	Cote Maison
Hello	Hola, S.L.
Chip & Level	Chip Holding GmbH
Popular Science	Bonnier Corporation
How it Works, All About Space	Future Publishing Limited
Kartal Göz	Highlights For Children International Inc.

 Doğan Burda takes advantage of various internationally recognized licenses under its portfolio.

DB DOĞAN BURDA DERGI

DIGITAL ACTIVITIES











Dergilik

Continue to focus on digital activities; currently there are 28 brands' digital websites and/or tablet versions.

- The company continuously renew its magazine websites and relaunch if necessary
- Telecommunication Company's mobile e-mag app started to be used as a new revenue channel:
 - The number of eMagazine downloads exceeds 302 K monthly on Dergilik
- Doğan Burda's websites has around 11,3 mn monthly UV in total.

Sources: Google Analytics, Dergilik



MILESTONES OF DOĞAN BURDA

Doğan Burda was incorporated in 1988 under the name of Hürgüç Gazetecilik

The Company changed its title Doğan Burda Rizzoli Dergi Yayıncılık

Burda Group took over Rizzoli Group's shares

1988

1998

2000

2005

Became JV of
Doğan Group & Burda
RCS International
Holding GmbH

Listed in Borsa Istanbul Stock Exchange in March 2000 The Company changed its title Doğan Burda Dergi Yayıncılık ve Paz.A.Ş.



JV OF DOĞAN GROUP & BURDA GMBH



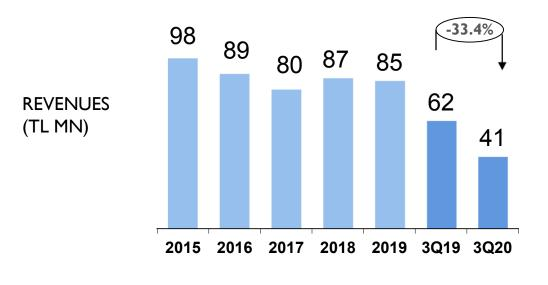
- Doğan Group, founded by Aydın Doğan, is one of the leading groups in Turkey with almost 60 years of experience.
- Doğan Group companies play a pioneering role in a wide range of sectors, which include the energy, industry, automotive marketing, financial services as well as media and tourism.
- Doğan Group has been adding significant value to the Turkish economy, fully integrated and 40 years of long-standing position in the sector, until May 16, 2018. On May 16, 2018, Doğan Holding sold all its shares in its major publishing and broadcasting assets, excluding its share in Doğan Burda¹.

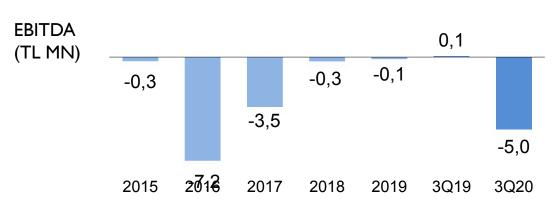
Hubert Burda Media

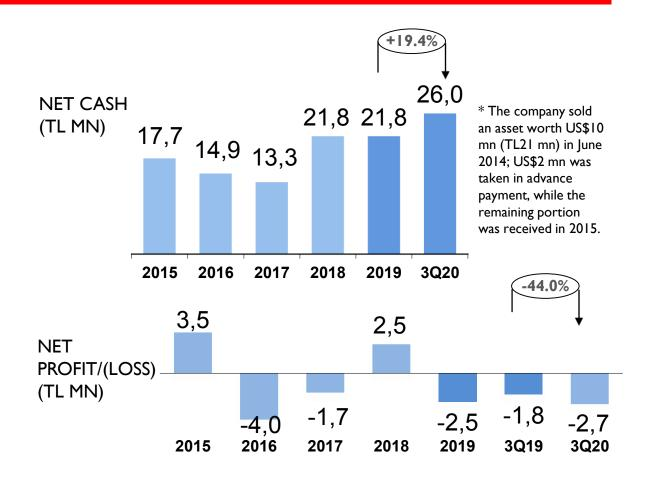
- Hubert Burda Media Group (HBM), a global player with an international reputation, is one of the largest corporations of Germany.
- A family enterprise with a history spanning over 100 years, Hubert Burda Media combines tradition and innovation. Today, the corporation is one of Germany's largest media companies with an international presence and a global reputation.



FINANCIAL SUMMARY

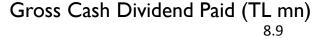


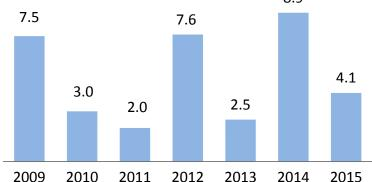


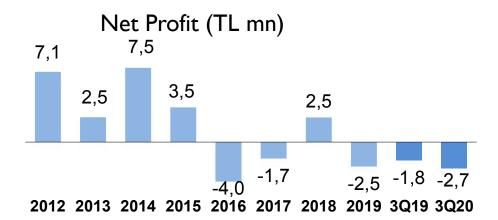




DIVIDEND HISTORY & STOCK PERFORMANCE



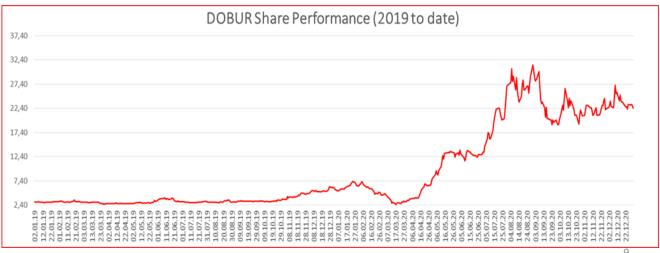




- Doğan Burda has been trading on Borsa Istanbul since March 28, 2000 with a ticker <DOBUR>.
- Distributed dividend straight up until 2016, where the company generated net loss.

	31.12.20
	22,44 TL
	19,6
	7,34
	438,9 mn TL
	59,8 mn \$
	18,80%
	1.563.824 TL
32,88 TL	2,43 TL
DOBUR	Rel. to BIST-100
-0,3%	-13,3%
269,7%	186,5%
	DOBUR -0,3%

^{*} Year to date

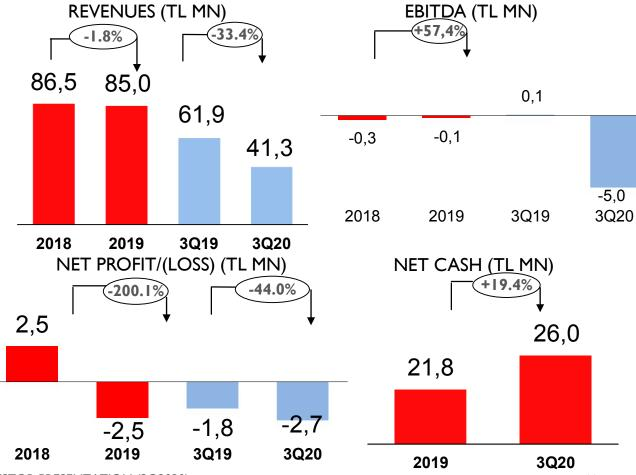


FINANCIAL REVIEW

3Q2020 FINANCIALS

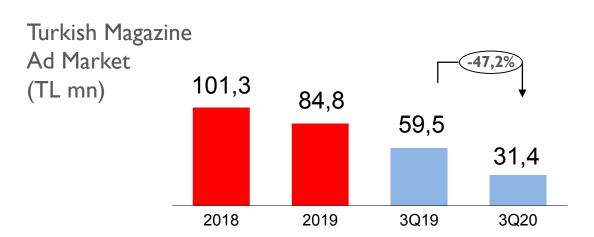
HIGHLIGHTS OF 3Q20

- Due to postponed events and publications by reason of Covid-19, the revenues has decreased by 33.4% compared to 3Q19.
- The decrease on revenues due to Covid-19 has also resulted in TL -2.7 mn Loss.
- The company maintained a net cash of TL 26.0 mn as of 3Q2020.



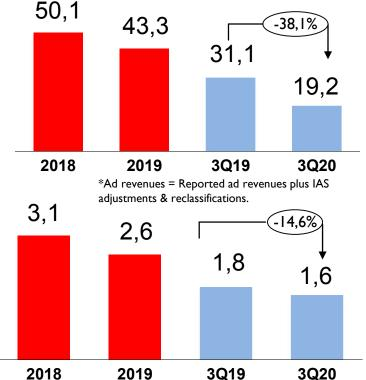
TURKISH MAGAZINE MARKET

- DB's ad revenues decreased by 38,1% in 3Q20 yoy depending on mainly postponed events by reason of Covid-19.
- DB's maintained its leadership position with 45% market share in circulation & circulation figures as in 3Q20.



Doğan Burda Ad Revenues* (TL mn)

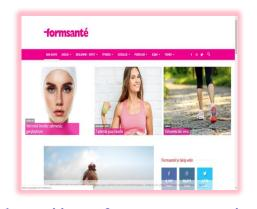
Doğan Burda
Net Circulation
(mn units)






13

DIGITAL ACTIVITIES IN 3Q20









https://www.formsante.com.tr/

Dergilik

Elle Beauty Box

Burda Youtube Channel

- The number of eMagazine downloads is more than 302 K monthly on Dergilik
- Formsante.com.tr and https://ozelsayi.dbabone.com/ has been re-launched.
- Burda sewing course channel was created on Youtube and reached 31.6 K subscribers https://www.youtube.com/c/BurdaDergisiTR
- Exclusive, Elle Beauty Box 6 and Elle Beauty Box Yves Rocher launched and sold out https://beautybox.elle.com.tr/. Elle Beauty Box 8, Elle Beauty Box 9, Elele box and Lezzet Box are ongoing products for sale.
- On web sites approximately 11,3 mn monthly unique visitors in total.

REVENUE & COST BREAKDOWN

- The revenue in 3Q20 is completed 33.4% at the behind of 3Q19. Depending on the postponed events and publications by reason of Covid-19, ad sales and circulation sales decreased by 38.1% and 30.2% respectively.
- The decrease by 22% on COGS compared to 3Q19 is mainly due to the decrease on personnel expenses, raw material and printing costs.
- By %24.6 decrease on operating expenses compared to 3Q19 is mainly due to the decrease on advertising, events and promotion expenses.

Revenues (TL mn)	3Q19	3Q20	Chg. YoY
Total Revenues	61,94	41,25	-33,4%
Advertising	31,10	19,25	-38,1%
Circulation	23,46	16,38	-30,2%
Other	7,39	5,62	-23,9%
Cost of Goods Sold (-)	38,80	30,27	-22,0%
Production Costs	14,68	8,63	-41,2%
Depreciation	2,00	2,39	19,3%
Other Costs	22,13	19,26	-13,0%
Gross Profit	23,14	10,98	-52,6%
Operating Expenses (-)	26,51	19,99	-24,6%
Marketing, Sales & Distribution	20,10	13,42	-33,2%
General Administrative	6,41	6,57	2,4%
EBIT	-3,4	-9,0	167,3%

BALANCE SHEET SUMMARY

in TL mn	Dec 31, 2019	S ep 30, 2020
Cash & Cash Equivalents	21.8	26.0
Financial Debt	0.5	-
Net Cash	21.3	26.0
Total Assets	59.4	54.4
Shareholders' Equity	21.9	19.2

Net cash position was TL26.0 mn as of 3Q2020-end; maintains sufficient liquidity cushion to meet any short-term operational funding.

FURTHER STRATEGIES

Digita

Concentration on customized video shootings

Target to have more branded content & native ad channels

Growth in e-copy downloads

E-copy partnership with mobile phone operators

New Sources of Revenues

Focusing on event activities in terms of related channel to strengthen 360 degree publishing.

Print

Focusing on feasible fields of the gaps of market both in terms of ad and circulation to launch periodicals & seasonals.

Focusing on young population to catch current trends.

INCOME STATEMENT SUMMARY

 Successfull 3Q20 results in terms of revenue and profitability.

Income Statement Summary (TL mn)	3Q19	3Q20	Ch.%
Net Sales	61,94	41,25	-33,4%
Cost of Goods Sold (-)	38,80	30,27	-22,0%
Gross Profit	23,14	10,98	-52,6%
Operating Exp. (-)	26,51	19,99	-24,6%
Operating Profit/(Loss)	(3,37)	(9,01)	167,3%
Other Operating Income/(Exp.)	2,71	5,93	118,6%
Income/(Exp.) from Investing Activities	0,01	0,00	-53,8%
Operating Profit/(Loss) before Finance Exp.	(0,65)	(3,08)	371,1%
Net Profit/(Loss)	(1,84)	(2,66)	44,0%
EBITDA	0,06	(5,02)	-8062,5%

DB OĞAN BURDA DERGI

NOTICE

Doğan Burda Dergi Yayıncılık ve Pazarlama A.Ş.("Doğan Burda") has prepared this Presentation (the "Presentation") for the sole purpose of providing information (the "Information") relating to Doğan Burda. This presentation includes information based on publicly available data and/or data provided by Doğan Burda and Doğan Şirketler Grubu Holding A.Ş. management gathered at the time of writing and are subject to change without notice. This Presentation and/or the Information is confidential and cannot be copied. disclosed or distributed to any person and is being provided to you solely for your information.

This Presentation and/or the Information do not constitute or form part of any offer or invitation to sell or issue, or any solicitation of any offer to purchase or subscribe for, any securities of Doğan Burda, nor shall it or any part of it nor the fact of its distribution form the basis of, or be relied on in connection with, any contract or investment decision. No reliance may be placed for any purposes whatsoever on the Information contained in this Presentation or on its completeness, accuracy or fairness. The Information in this Presentation is subject to verification, completion and change. No rebook or warranty is made by Doğan Burda or the Shareholders or any of their respective advisers or any of their representatives as to the accuracy or completeness of the Information and no liability is accepted by any such person for any such Information or opinion or for any loss howsoever arising from any use of this Presentation or the Information.

Investors and prospective investors in securities of any issuer mentioned herein are required to make their own independent investigations and appraisal of the business and financial condition of such company and the nature of the securities. Any decision to purchase securities in the context of a proposed offering of securities, if any, should be made solely on the basis of information contained in an offering circular published in relation to such an offering.

All statements other than statements of historical facts included in this Presentation, including, without limitation, those regarding our financial position, business strategy, plans and objectives of management for future operations (including development plans and objectives relating to our products), are forward-looking statements. Such forward-looking statements involve known and unknown risks, uncertainties and other factors which may cause our actual results, performance or achievements to be materially different from any future results, performance or achievements expressed or implied by such forward-looking statements. Such forward-looking statements are based on numerous assumptions regarding our present and future business strategies and the environment in which we will operate in the future. Further, certain forward-looking statements are based upon assumptions of future events which may not prove to be accurate. The forward-looking statements in this Presentation speak only as at the date of this Presentation.

THANK YOU

For further information, please contact:

Hakan Kaya

Head of IR & Financial Controlling Manager

Email: hakan.kaya@doganburda.com

Tel: +90 (212) 410 36 54 Fax: +90 (212) 410 35 81

DOĞAN BURDA DERGİ YAYINCILIK VE PAZARLAMA A.Ş.

Trump Towers 34387 Şişli

İstanbul

Tel: +90 (212) 410 32 00 www.doganburda.com